

Pommes et Vers (A)

Coupez et coller le prochain objet qui devrait apparaitre dans la suite.

1.





2.



3.



4.




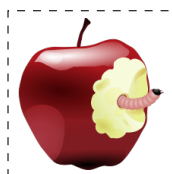

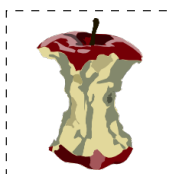

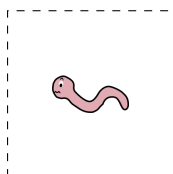
5.



6.



À découper



Images provenates de openclipart.org

MathsLibres.com