

Fruits (J)

Coupez et collez le prochain objet qui devrait apparaître dans la suite.

1.



2.



3.



4.





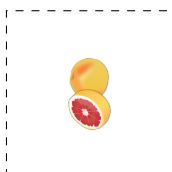

5.



6.



À découper




Images provenates de openclipart.org


Fruits (J) Réponses

Coupez et coller le prochain objet qui devrait apparaitre dans la suite.


1.




2.



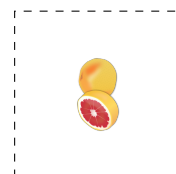
3.




4.



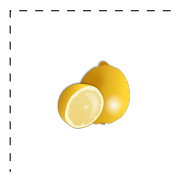

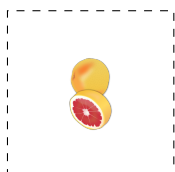


5.



6.



À découper



Images provenates de openclipart.org

MathsLibres.com