


Fruits (F)

Coupez et coller le prochain objet qui devrait apparaitre dans la suite.


1.



2.



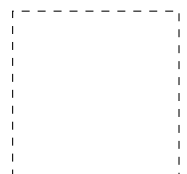
3.




4.









5.



6.



À découper



Images provenates de openclipart.org

Fruits (F) Réponses

Coupez et coller le prochain objet qui devrait apparaitre dans la suite.

1.




2.




3.



4.




5.



6.



À découper



Images provenates de openclipart.org

MathsLibres.com