

Patrons d'Été (E)

Coupez et collez le prochain objet qui devrait apparaître dans la suite.

1.



2.



3.




4.





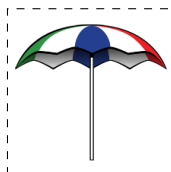

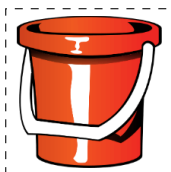

5.



6.



À découper



Images provenates de openclipart.org

MathsLibres.com