


## Feuilles d'Automne (B)

Coupez et collez le prochain objet qui devrait apparaître dans la suite.

1.




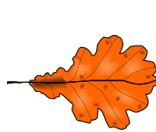

2.




3.




4.



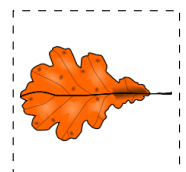


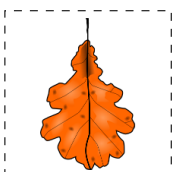
5.



6.



À découper



Images provenates de [openclipart.org](https://openclipart.org)

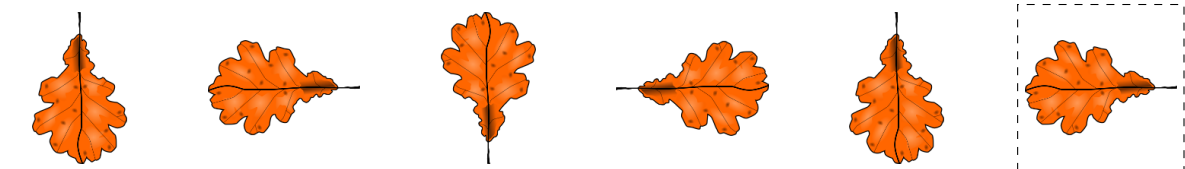
## Feuilles d'Automne (B) Réponses

Coupez et collez le prochain objet qui devrait apparaître dans la suite.

1.




2.



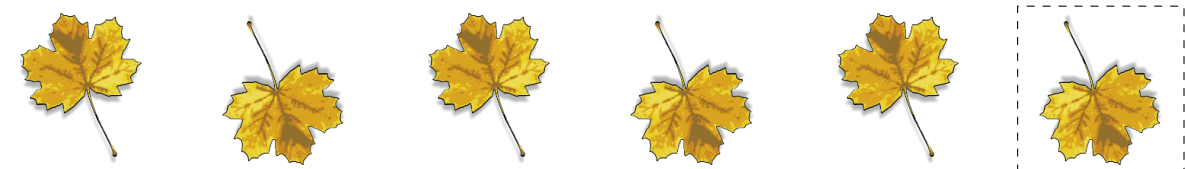
3.



4.



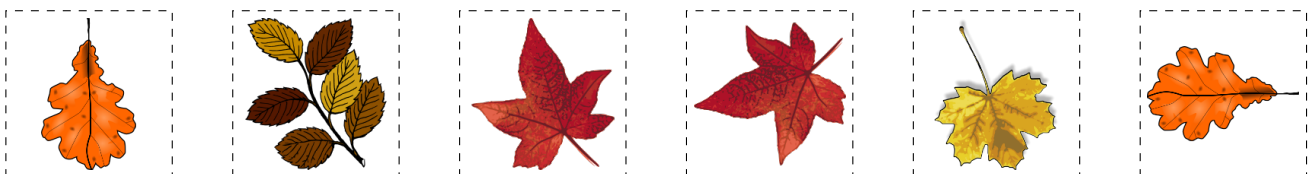
5.



6.



À découper



Images provenates de [openclipart.org](https://openclipart.org)

MathsLibres.com