


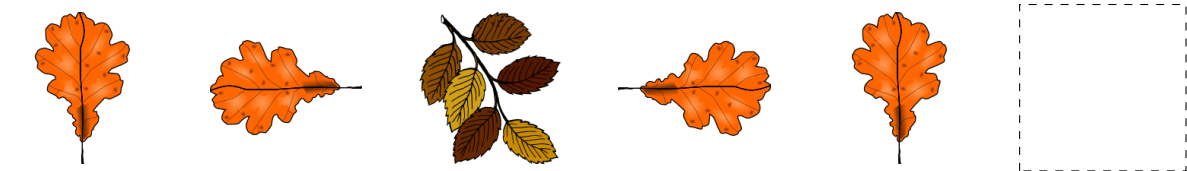
Feuilles d'Automne (A)

Coupez et collez le prochain objet qui devrait apparaître dans la suite.

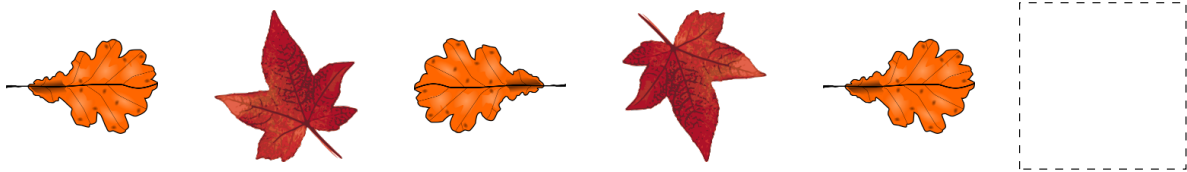
1.



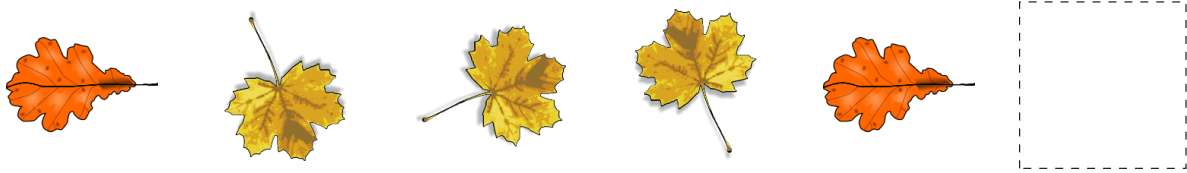
2.



3.



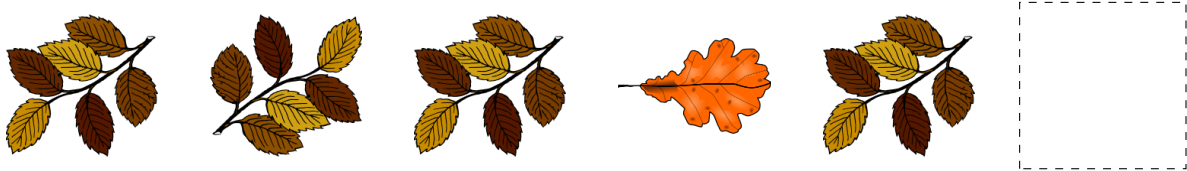
4.




5.



6.



À découper




Images provenates de openclipart.org

MathsLibres.com

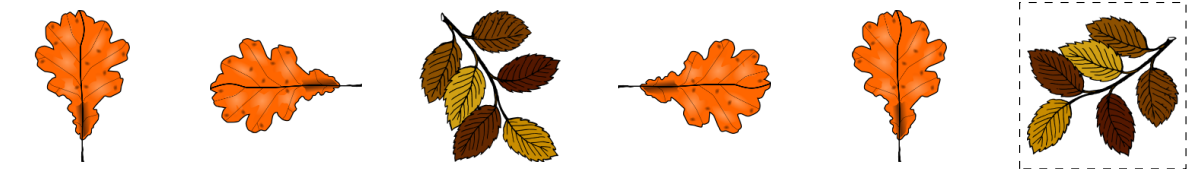
Feuilles d'Automne (A) Réponses

Coupez et collez le prochain objet qui devrait apparaître dans la suite.

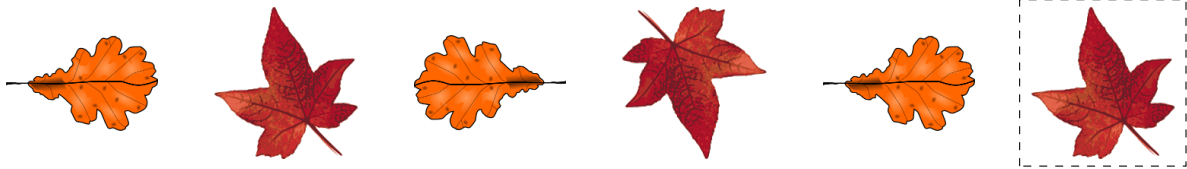
1.



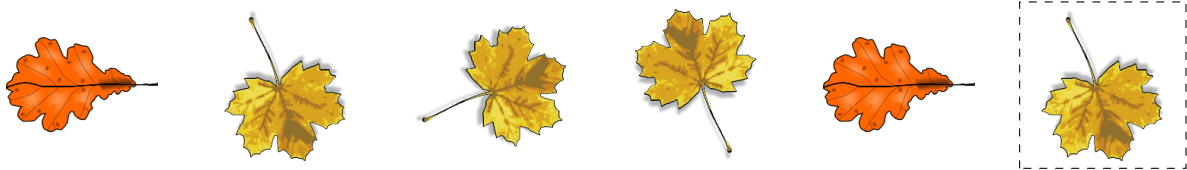
2.



3.




4.



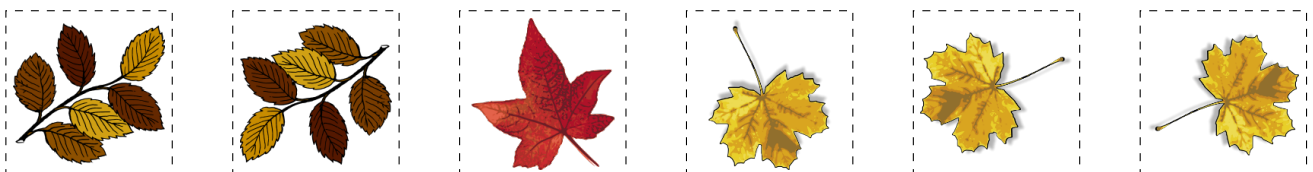
5.



6.



À découper



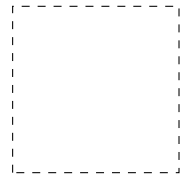
Images provenates de openclipart.org

MathsLibres.com

Feuilles d'Automne (B)

Coupez et collez le prochain objet qui devrait apparaître dans la suite.

1.



2.



3.



4.







5.



6.
























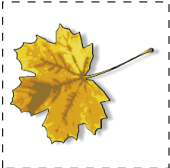











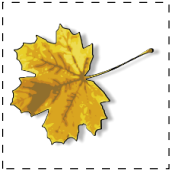


À découper



Feuilles d'Automne (B) Réponses

Coupez et collez le prochain objet qui devrait apparaître dans la suite.

1.      
2.      
3.      
4.      
5.      
6.      

À découper




Images provenates de openclipart.org

MathsLibres.com

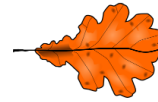
Feuilles d'Automne (C)

Coupez et collez le prochain objet qui devrait apparaitre dans la suite.


1.



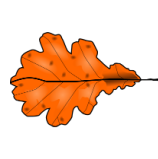
2.



3.




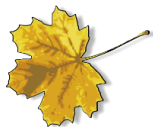
4.




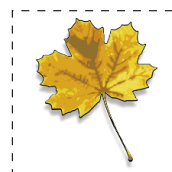

5.



6.



À découper




Images provenates de openclipart.org

MathsLibres.com


Feuilles d'Automne (C) Réponses

Coupez et collez le prochain objet qui devrait apparaître dans la suite.

1.



2.



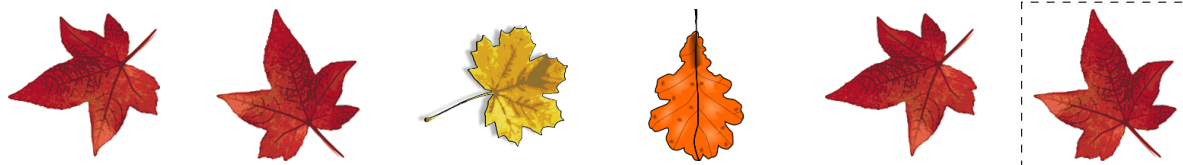
3.




4.




5.



6.



À découper



Images provenates de openclipart.org

MathsLibres.com


Feuilles d'Automne (D)

Coupez et collez le prochain objet qui devrait apparaitre dans la suite.

1.



2.



3.



4.



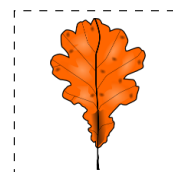
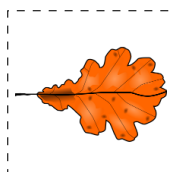

5.



6.



À découper



Images provenates de openclipart.org


Feuilles d'Automne (D) Réponses

Coupez et collez le prochain objet qui devrait apparaître dans la suite.

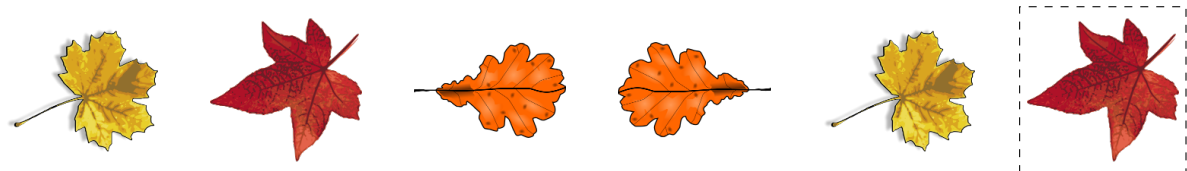
1.



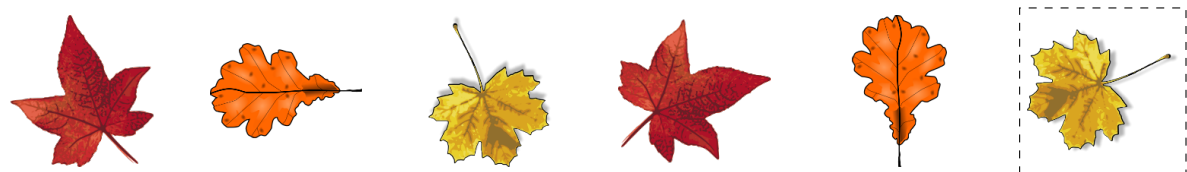
2.



3.



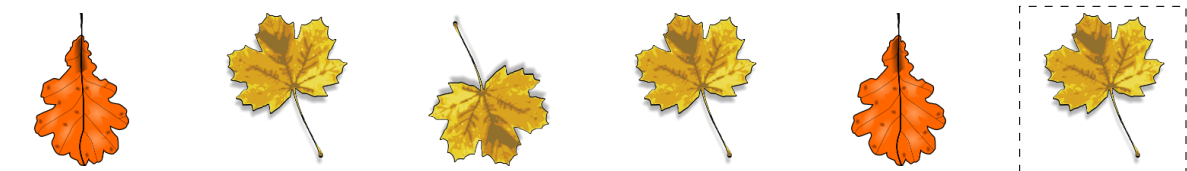
4.




5.



6.



À découper



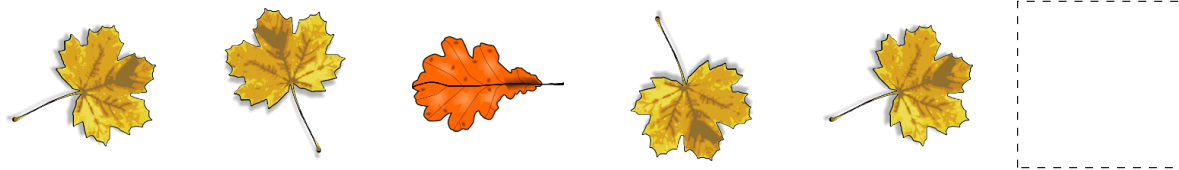
Images provenates de openclipart.org

MathsLibres.com

Feuilles d'Automne (E)

Coupez et collez le prochain objet qui devrait apparaître dans la suite.


1.



2.



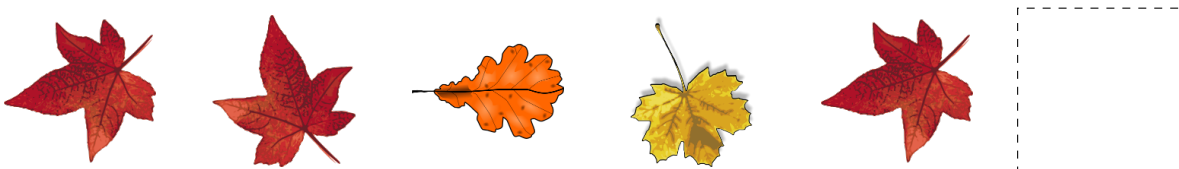
3.




4.




5.



6.



À découper



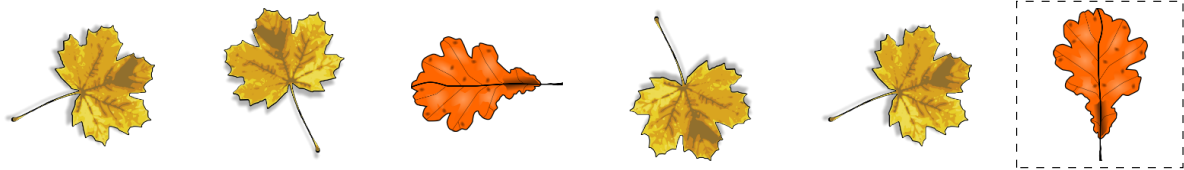
Images provenates de openclipart.org

MathsLibres.com

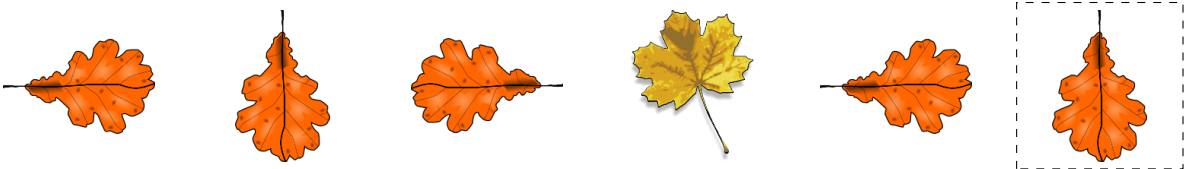
Feuilles d'Automne (E) Réponses

Coupez et collez le prochain objet qui devrait apparaître dans la suite.


1.



2.




3.




4.




5.



6.



À découper



Images provenates de openclipart.org

MathsLibres.com

Feuilles d'Automne (F)

Coupez et collez le prochain objet qui devrait apparaître dans la suite.

1.



2.



3.



4.





5.



6.



À découper



Images provenates de openclipart.org

MathsLibres.com

Feuilles d'Automne (F) Réponses

Coupez et collez le prochain objet qui devrait apparaître dans la suite.

1.



2.



3.




4.




5.



6.



À découper



Images provenates de openclipart.org

MathsLibres.com


Feuilles d'Automne (G)

Coupez et collez le prochain objet qui devrait apparaitre dans la suite.


1.



2.




3.




4.




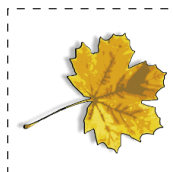
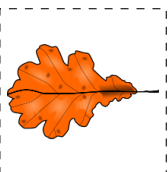
5.



6.



À découper



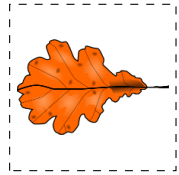
Images provenates de openclipart.org

MathsLibres.com

Feuilles d'Automne (G) Réponses

Coupez et collez le prochain objet qui devrait apparaître dans la suite.


1.



2.



3.




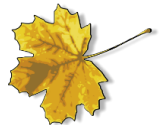
4.





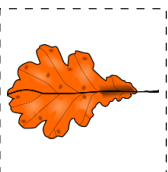
5.



6.



À découper



Images provenates de openclipart.org

MathsLibres.com

Feuilles d'Automne (H)

Coupez et collez le prochain objet qui devrait apparaître dans la suite.

1.



2.



3.



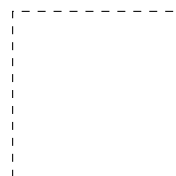
4.




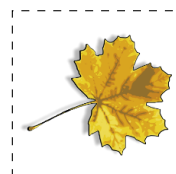

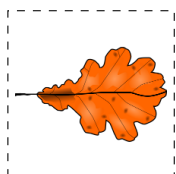
5.



6.



À découper



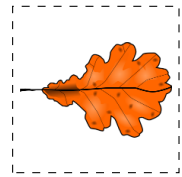
Images provenates de openclipart.org

MathsLibres.com

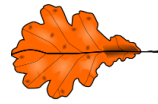
Feuilles d'Automne (H) Réponses

Coupez et collez le prochain objet qui devrait apparaître dans la suite.

1.




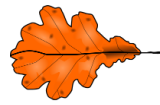
2.




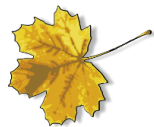
3.




4.







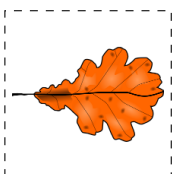
5.



6.



À découper



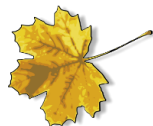
Images provenates de openclipart.org

MathsLibres.com


Feuilles d'Automne (I)

Coupez et collez le prochain objet qui devrait apparaître dans la suite.

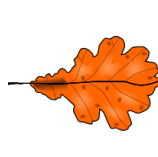
1.



2.



3.



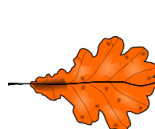
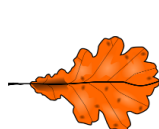
4.





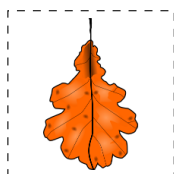
5.



6.



À découper



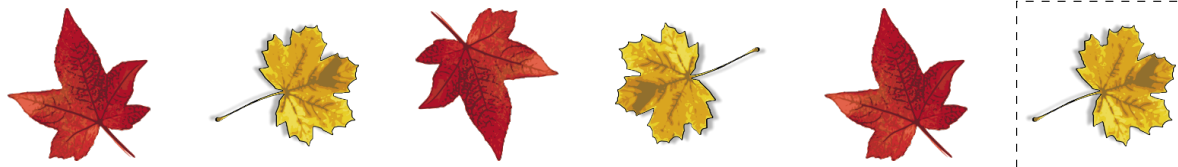
Images provenates de openclipart.org

MathsLibres.com

Feuilles d'Automne (I) Réponses

Coupez et collez le prochain objet qui devrait apparaître dans la suite.

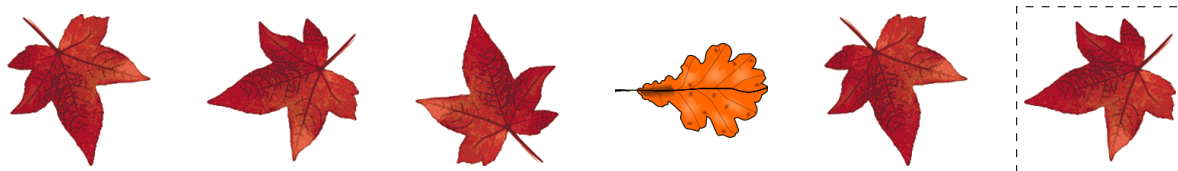
1.




2.



3.




4.



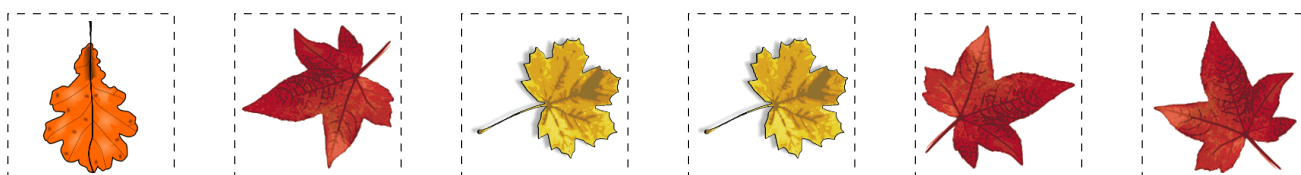
5.



6.



À découper



Images provenates de openclipart.org

MathsLibres.com


Feuilles d'Automne (J)

Coupez et collez le prochain objet qui devrait apparaître dans la suite.


1.




2.



3.



4.



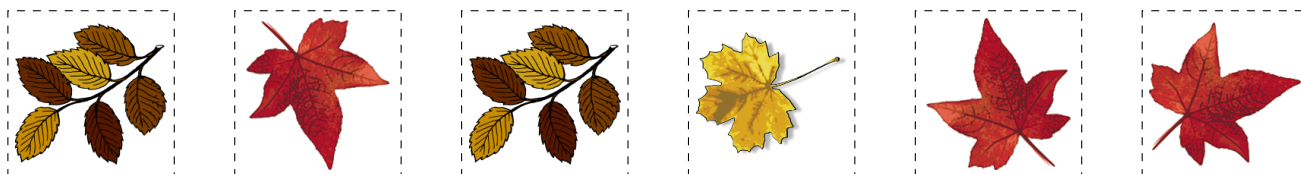
5.



6.



À découper



Images provenates de openclipart.org

MathsLibres.com


Feuilles d'Automne (J) Réponses

Coupez et collez le prochain objet qui devrait apparaître dans la suite.


1.




2.



3.




4.



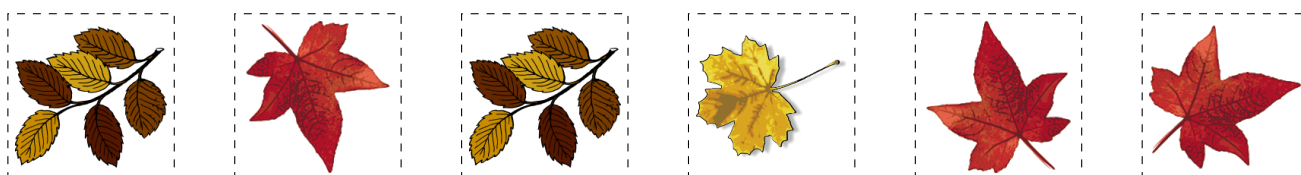
5.



6.



À découper



Images provenates de openclipart.org

MathsLibres.com