

Pommes et Vers (A)

Coupez et collez le prochain objet qui devrait apparaitre dans la suite.

1.



2.




3.



4.



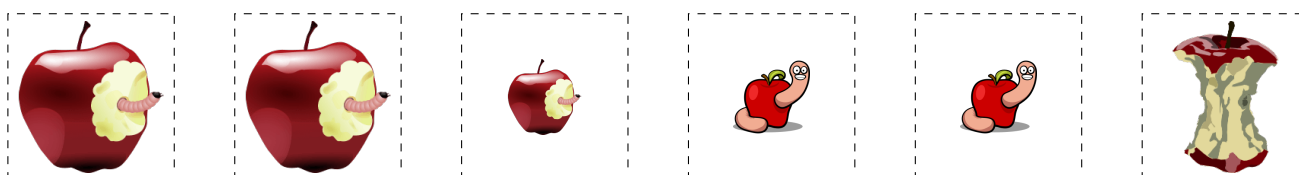
5.



6.



À découper




Images provenates de openclipart.org

MathsLibres.com


Pommes et Vers (A) Réponses

Coupez et coller le prochain objet qui devrait apparaître dans la suite.


1.




2.



3.



4.



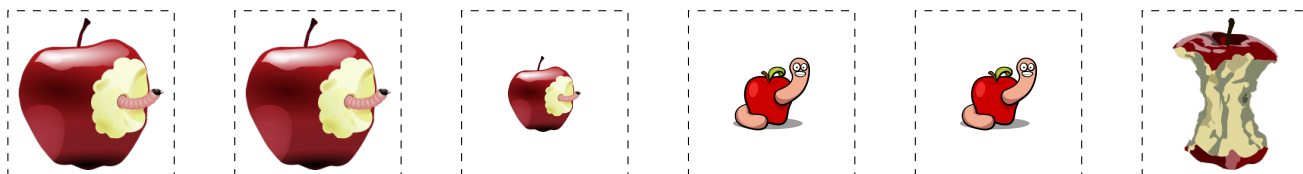
5.



6.



À découper



Images provenates de openclipart.org

MathsLibres.com


Pommes et Vers (B)

Coupez et collez le prochain objet qui devrait apparaître dans la suite.

1.




2.




3.




4.



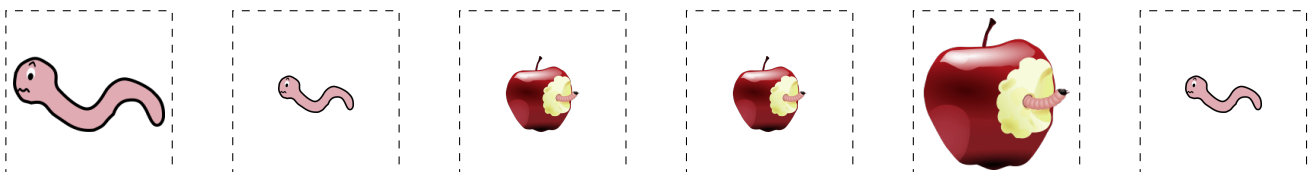
5.



6.



À découper




Images provenates de openclipart.org


Pommes et Vers (B) Réponses

Coupez et collez le prochain objet qui devrait apparaître dans la suite.


1.




2.




3.



4.



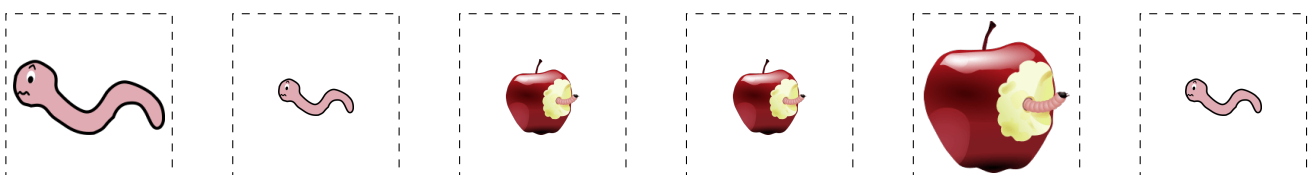
5.



6.



À découper



Images provenates de openclipart.org

MathsLibres.com


Pommes et Vers (C)

Coupez et collez le prochain objet qui devrait apparaitre dans la suite.


1.




2.



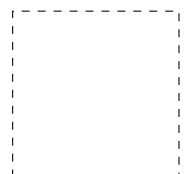
3.




4.



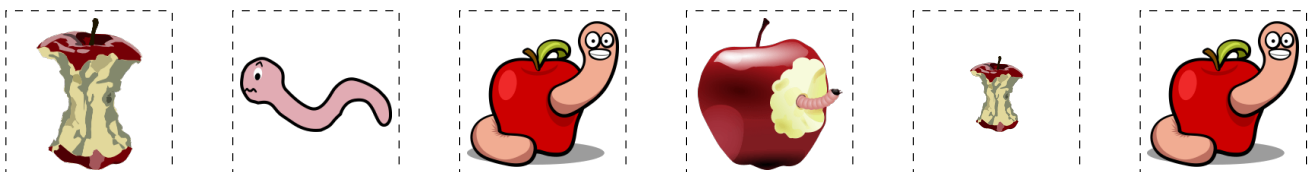
5.



6.



À découper



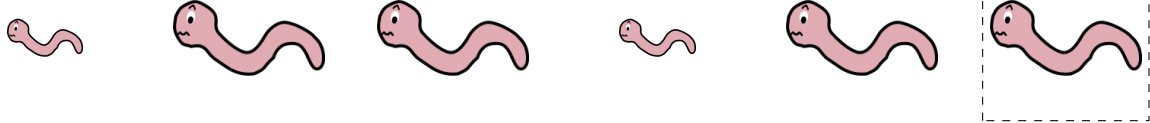
Images provenates de openclipart.org

MathsLibres.com


Pommes et Vers (C) Réponses

Coupez et coller le prochain objet qui devrait apparaître dans la suite.

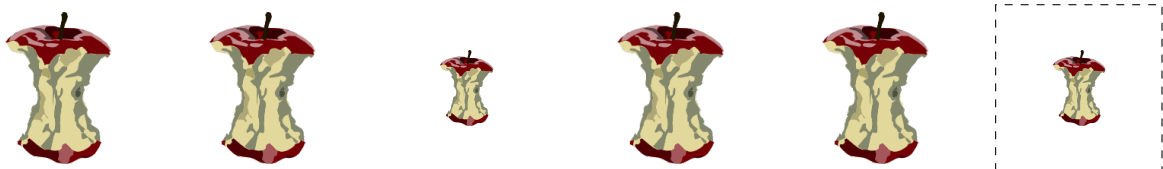
1.




2.




3.




4.




5.



6.



À découper



Images provenates de openclipart.org

MathsLibres.com


Pommes et Vers (D)

Coupez et collez le prochain objet qui devrait apparaître dans la suite.

1.



2.




3.




4.







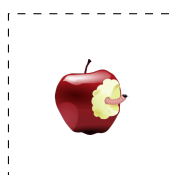
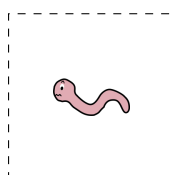
5.



6.




À découper




Pommes et Vers (D) Réponses

Coupez et collez le prochain objet qui devrait apparaître dans la suite.


1.




2.




3.




4.



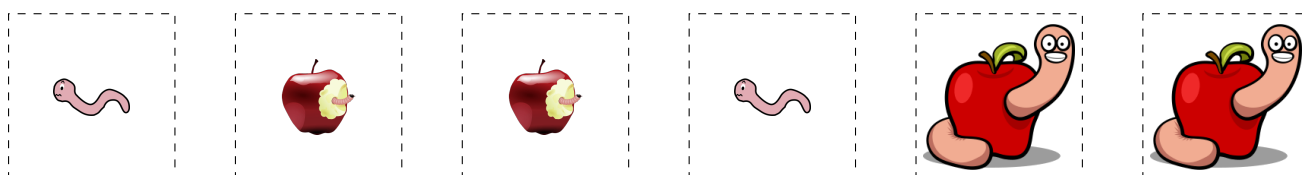
5.



6.



À découper



Images provenates de openclipart.org

MathsLibres.com

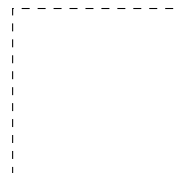
Pommes et Vers (E)

Coupez et collez le prochain objet qui devrait apparaître dans la suite.

1.



2.



3.



4.





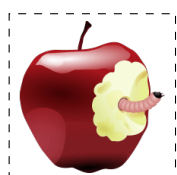
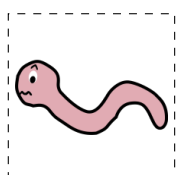

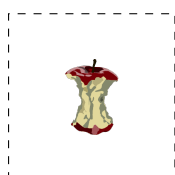
5.



6.



À découper



Images provenates de openclipart.org

MathsLibres.com

Pommes et Vers (E) Réponses

Coupez et collez le prochain objet qui devrait apparaître dans la suite.

1.



2.



3.





4.



5.



6.



À découper



Images provenates de openclipart.org

MathsLibres.com

Pommes et Vers (F)

Coupez et collez le prochain objet qui devrait apparaître dans la suite.

1.



2.




3.




4.





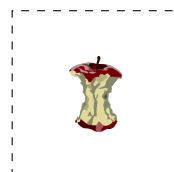

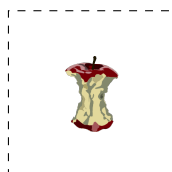
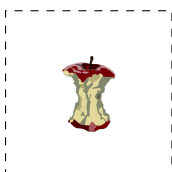
5.



6.



À découper

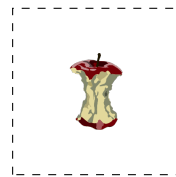


Images provenates de openclipart.org


Pommes et Vers (F) Réponses

Coupez et collez le prochain objet qui devrait apparaître dans la suite.


1.




2.



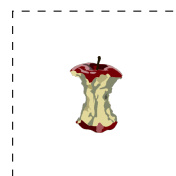
3.



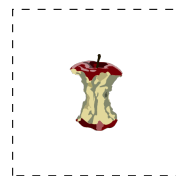
4.





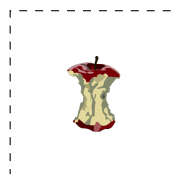
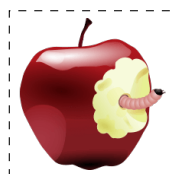
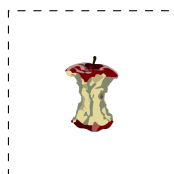
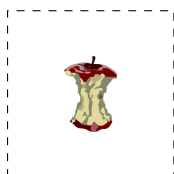
5.



6.



À découper



Images provenates de openclipart.org

Pommes et Vers (G)

Coupez et collez le prochain objet qui devrait apparaitre dans la suite.

1.



2.



3.



4.



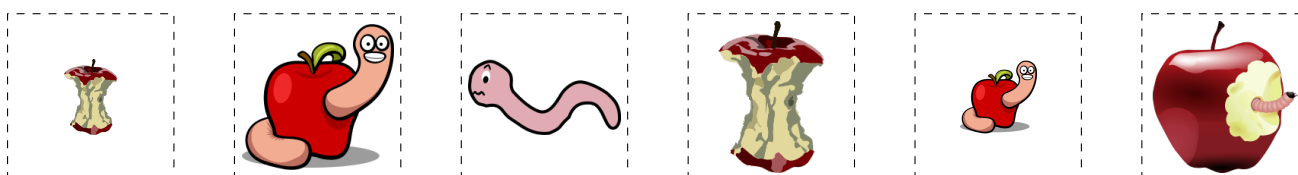
5.



6.



À découper




Images provenates de openclipart.org

MathsLibres.com


Pommes et Vers (G) Réponses

Coupez et collez le prochain objet qui devrait apparaître dans la suite.

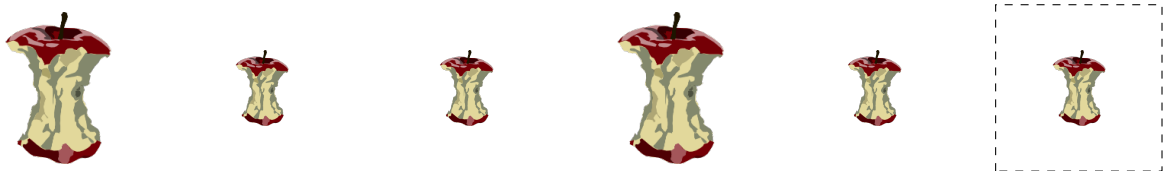
1.




2.




3.



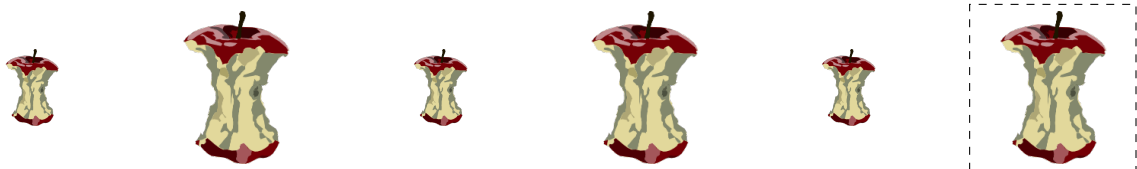
4.



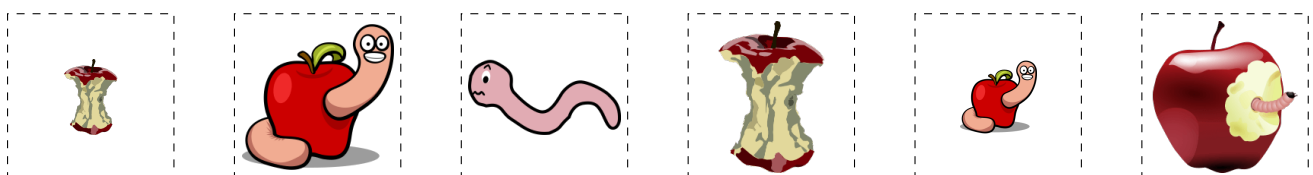
5.



6.



À découper



Images provenates de openclipart.org

MathsLibres.com

Pommes et Vers (H)

Coupez et collez le prochain objet qui devrait apparaître dans la suite.


1.



2.




3.



4.



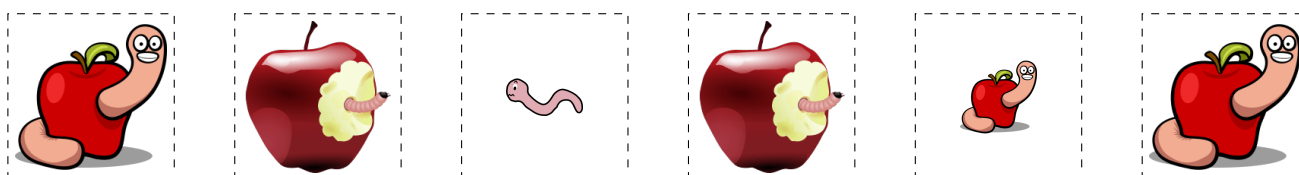
5.



6.



À découper




Images provenates de openclipart.org

MathsLibres.com


Pommes et Vers (H) Réponses

Coupez et collez le prochain objet qui devrait apparaître dans la suite.


1.




2.




3.



4.



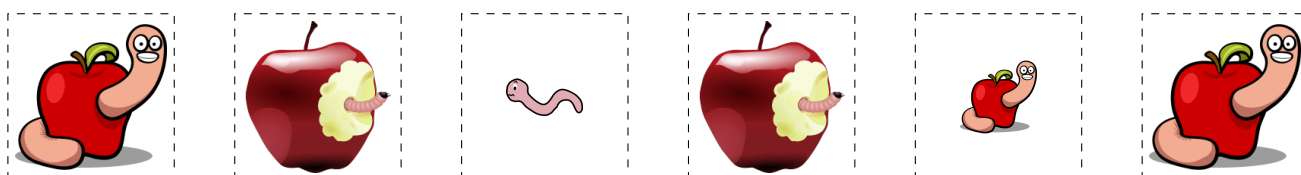
5.



6.



À découper




Images provenates de openclipart.org

MathsLibres.com

Pommes et Vers (I)

Coupez et collez le prochain objet qui devrait apparaitre dans la suite.

1.



2.




3.




4.



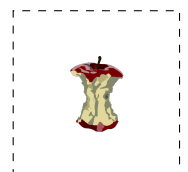


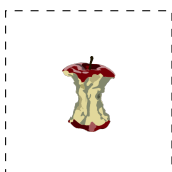


5.



6.



À découper




Images provenates de openclipart.org


Pommes et Vers (I) Réponses

Coupez et collez le prochain objet qui devrait apparaître dans la suite.

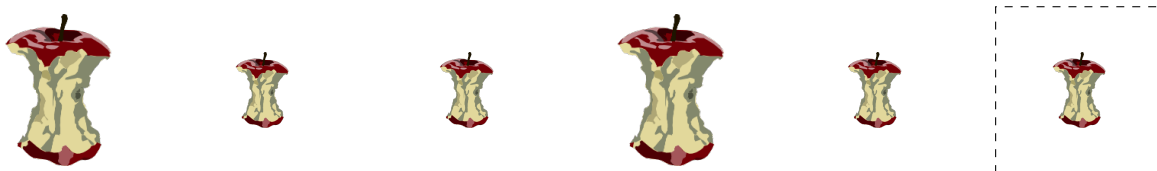
1.




2.



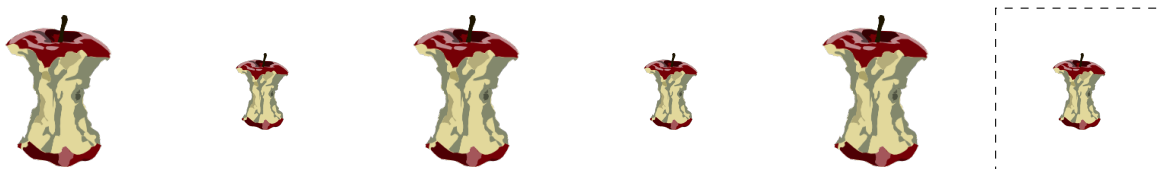
3.




4.



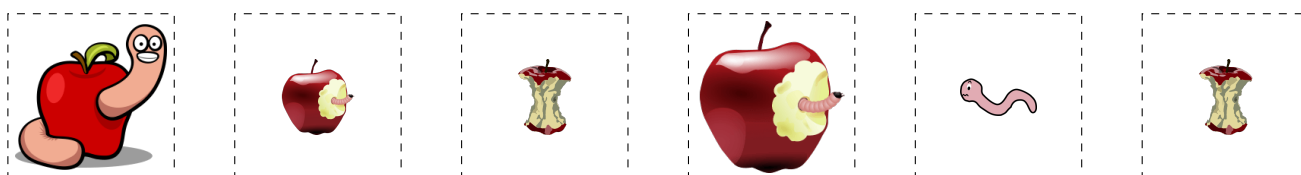
5.



6.



À découper




Images provenates de openclipart.org

MathsLibres.com

Pommes et Vers (J)

Coupez et collez le prochain objet qui devrait apparaître dans la suite.

1.



2.




3.




4.




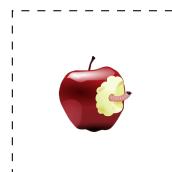


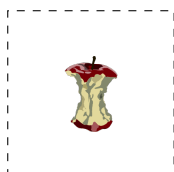

5.



6.



À découper




Images provenates de openclipart.org

MathsLibres.com


Pommes et Vers (J) Réponses

Coupez et collez le prochain objet qui devrait apparaître dans la suite.

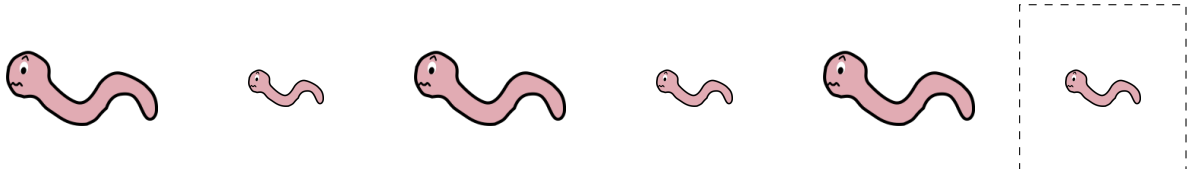
1.



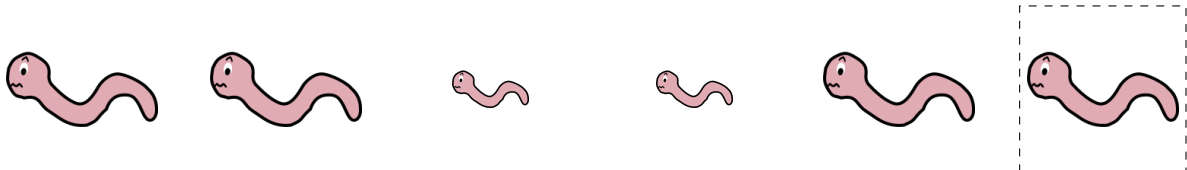
2.



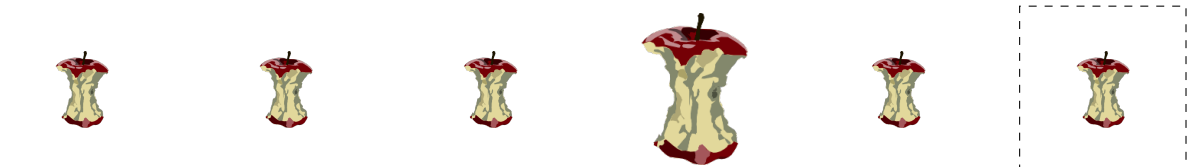
3.




4.



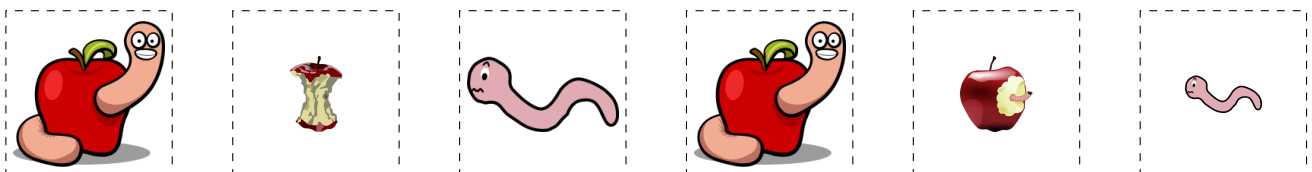
5.



6.



À découper



Images provenates de openclipart.org

MathsLibres.com