


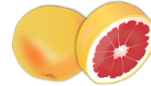
# Fruits (C)

Coupez et collez le prochain objet qui devrait apparaitre dans la suite.


1.



2.




3.




4.




5.



6.



À découper



Images provenates de [openclipart.org](https://openclipart.org)

MathsLibres.com