


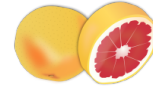
Fruits (C)

Coupez et collez le prochain objet qui devrait apparaître dans la suite.

1.



2.



3.




4.



5.



6.



À découper




Images provenates de openclipart.org

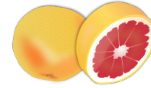
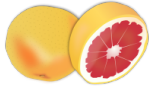
Fruits (C) Réponses

Coupez et coller le prochain objet qui devrait apparaitre dans la suite.



1.




2.





3.




4.








5.



6.



À découper



Images provenates de openclipart.org

MathsLibres.com