

# Feuilles d'Automne (F)

Coupez et collez le prochain objet qui devrait apparaître dans la suite.

1.



2.



3.




4.



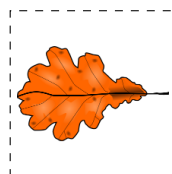




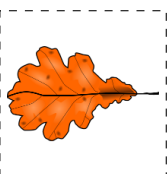
5.



6.



À découper



Images provenates de [openclipart.org](http://openclipart.org)

MathsLibres.com