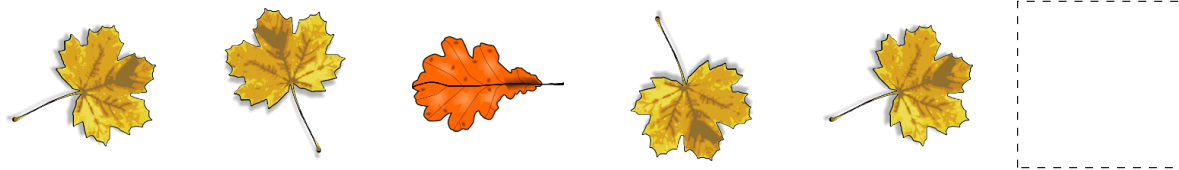


# Feuilles d'Automne (E)

Coupez et collez le prochain objet qui devrait apparaître dans la suite.


1.



2.




3.




4.




5.



6.



À découper



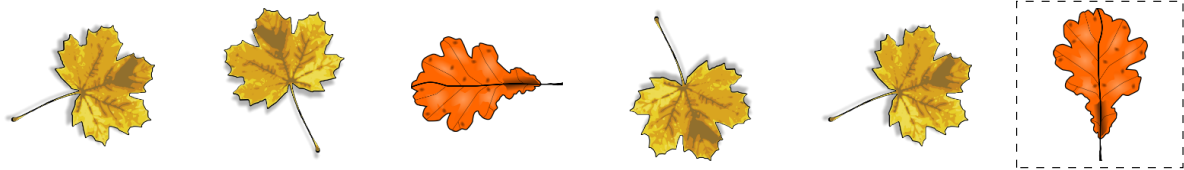
Images provenates de [openclipart.org](https://openclipart.org)

MathsLibres.com

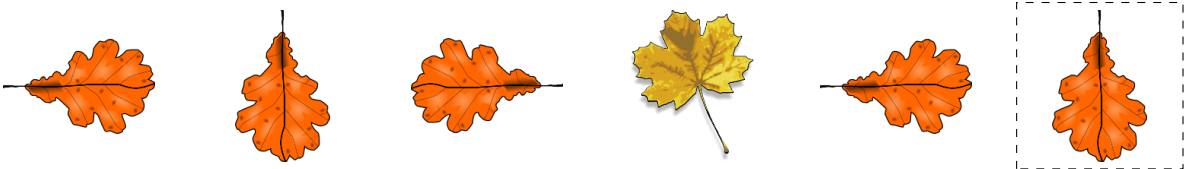
## Feuilles d'Automne (E) Réponses

Coupez et collez le prochain objet qui devrait apparaître dans la suite.


1.



2.




3.




4.




5.



6.



À découper



Images provenates de [openclipart.org](https://openclipart.org)

MathsLibres.com