


Feuilles d'Automne (G)

Coupez et collez le prochain objet qui devrait apparaitre dans la suite.


1.



2.




3.




4.





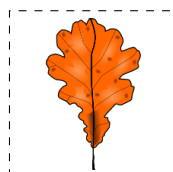

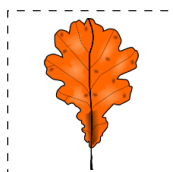
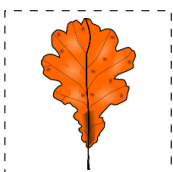
5.



6.



À découper




Images provenates de openclipart.org

MathsLibres.com

Feuilles d'Automne (G) Réponses

Coupez et collez le prochain objet qui devrait apparaître dans la suite.

1.



2.



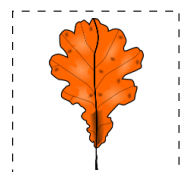
3.



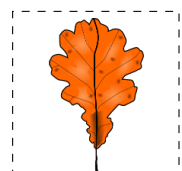
4.





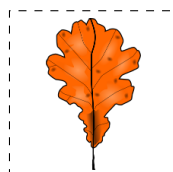

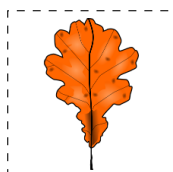
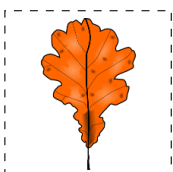
5.



6.



À découper



Images provenates de openclipart.org

MathsLibres.com